Optional parts

All PEAK three models of parking lifts(407-P, 407-HP, 408-P, 408-HP, 409-HP) can be used with the below optional parts or components to bring flexible features.



Caster kits one set 4pcs. Kit No.:40801



Optional Motor protective cover (with emergency stop switch)
Kit No.:40810



Optional Jack Tray for 407-P, 407-HP, 408-P, 408-HP. Kit No.:40809 Jack Tray for 409-HP. Kit No.:40808



Jack for 407-P, 407-HP, 408-P, 408-HP Sliding Jack J5H with hand pump, and 1.5"&2.5" extension adapters included Capacity: 5000 Lbs.(2.2T)



Caster kits help easily maneuver the parking lift.



Aluminum alloy drive-in ramps
Weight for one set (2 pcs) only 18kg
Kits No.:40803



Optional Drip Trays one set 4pcs. for 407-P, 407-HP, 408-P, 408-HP. Kit No.: 40806. Specifications 930*600mm for 409-HP, Kit No.: 40807. Specifications 1067*600mm



Rolling Jack J6H for 409-HP

The rolling Jack J6H is come with hand pump and 1.5" & 2.5" extension adapters.

This is the same rolling Jack use for our general service four post lifts. Capacity: 6000 Lbs.(2.8T)

Distributed By:

PEAK CORPORATION http://www.peaklift.cn

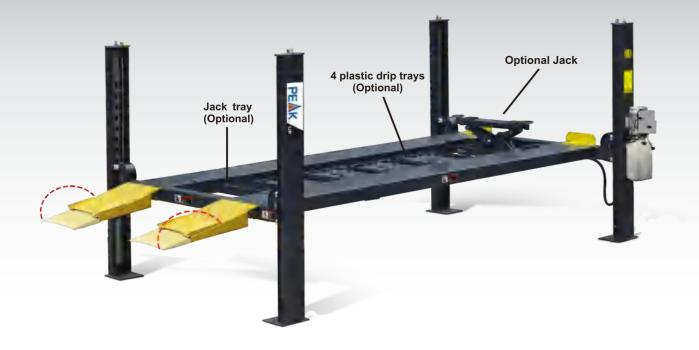


PEAK 4-Post parking lifts are the professional design four post lifts for storage and general service.

These 4-post portable lifts are designed with internal safety locks system and superior quality than most of the storage 4-post lifts in the world.

COMMERCIAL GRADE 4-POST PARKING LIFT







The perfect parking lift for shops or home garage with limited floor space.


FEATURES

- 3000kg lifting capacity.
- PEAK exclusive hidden safety locks and manual single-point lock release.
- Double-¶shaped columns for increased strength.
- Non-slip platform.
- Optional parts: plastic drip trays, jack tray, caster kits.
- Flexible Design: power side column can be installed at any corner.

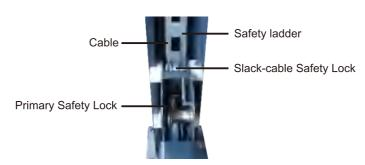


EXCLUSIVE FEATURE

Double- shape column



EXCLUSIVE FEATURE
Hidden locking device and
manual single-point safety lock release

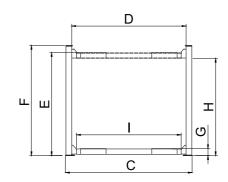


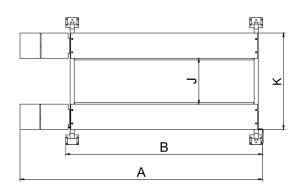
EXCLUSIVE FEATURECommercial double safety locks



MODEL 407-HP

Commercial Grade 4-post Parking Lift for Car, Van and SUV. Similar to model 407-P, but higher. 407-HP is 330mm(13") higher than 407-P.





SPECIFICATIONS

Model	Lifting Capacity	Lifting Time	Α	В	C	D	Е	F	G	Н		J	K	Gross Weight	Motor Power
			Overall Length (Inc.Ramps)	Overall Length (No Inc.Ramps)	Overall Width	Width Between Posts	Max.Lifting Height	Overall Height	Minmum Height	Max. Underneath Height	Clearance	Width Between Runways	Outside Edge of Runways		
407-P	3000kg	685	4712mm	3862mm	2409mm	2167mm	1872mm	2105mm	135mm	1772mm	1956mm	940mm	1890mm	700kg	1.5HP,110V
407-6		315	(185 1/2")	(152")	(94 7/8")	(85 3/8")	(73 3/4")	(82 7/8")	(5 3/8")	(69 3/4")	(77")	(37")	(74 3/8")	(1,543lbs)	3.0HP,220V
407 UD	3000kg	815	5000mm	4150mm	2409mm	2167mm	2202mm	2455mm	135mm	2102mm	1956mm	940mm	1890mm	763kg	1.5HP,110V
407-RP		37S	(196 7/8")	(163 3/8")	(94 7/8")	(85 3/8")	(86 3/4")	(96 5/8")	(5 3/8")	(82 3/4")	(77")	(37")	(74 3/8")	(1,682lbs)	3.0HP,220V




MODEL 408-P 408-HP

Professional Deluxe 4-post Parking Lifts one of the best 4-post parking lifts in the market.


FEATURES

- 3500kg(8,000 lbs) lifting capacity.
- PEAK exclusive hidden safety locks and manual single-point lock release
- Double- shaped columns for increased strength.
- Non-slip platform.
- Optional parts: plastic drip trays, jack tray, caster kits.
- Flexible Design: power side column can be installed at any corner.

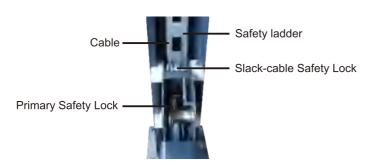


EXCLUSIVE FEATURE

Double- shape column



EXCLUSIVE FEATURE
Hidden locking device and
manual single-point safety lock release



EXCLUSIVE FEATURECommercial double safety locks

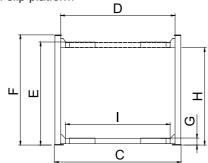


A parking lift for full range vehicle including car, SUV and light truck. Similar to model 408-HP, but longer, wider and heavier.

FEATURES

- 4000kg(9,000 lbs) lifting capacity
- PEAK exclusive hidden safety lock and manual single-point release device
- Double

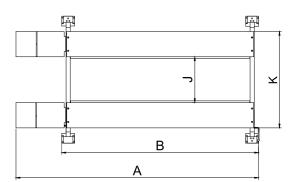
 shape columns to increase the columns strength
- Commercial double safety locks
- Non-slip platform



- Four steel stops as standard configuration for more safety
- Flexible design as model 408-P

Power side column can be installed at any corner 220V or 110V single phase power unit

Designed portable, it can be moved easily by using the optional caster kits



SPECIFICATIONS

Model	Lifting Capacity	Lifting Time	Α	В	С	D	Е	F	G	Н		J	K		
				Overall Length (No Inc.Ramps)	Overall Width	Width Between Posts	Max.Lifting Height	Overall Height	Minmum Height	Max. Underneath Height	Drive-Thru Clearance	Width Between Runways	Outside Edge of Runways	Gross Weight	Motor Power
408-P	3500kg (8,000lbs)	83S 38S	5257mm (207")	4400mm (173 1/4")	2784mm (109 5/8")	2438mm (96")		2105mm (82 7/8")	155mm (6 1/8")	1752mm (69")	2074mm (81 5/8")	940mm (37")	1890mm (74 3/8")		1.5HP,110V 3.0HP,220V
408-HP	3500kg (8,000lbs)	83S 38S	5257mm (207")	4400mm (173 1/4")	2784mm (109 5/8")	2438mm (96")	2227mm (87 3/4")	2455mm (96 5/8")		2107mm (83")	2074mm (81 5/8")	940mm (37")	1890mm (74 3/8")		1.5HP,110V 3.0HP,220V
409-HP	4000kg (9,000lbs)	122S 67S	5957mm (234 1/2")	5100mm (200 3/4")	3206mm (126 1/4")	2860mm (112 5/8")	2227mm (87 3/4")	2455mm (96 5/8")		2107mm (83")	2496mm (98 1/4")	1077mm (42 3/8")	2093mm (82 3/8")		1.5HP,110V 3.0HP,220V